


Featuring stunning tiles from the concrete inspired Replicate range.

GEBERIT NEW WARWICK HQ
























Chairman PETER BENTLEY peterbentley@solusceramics.com

Managing Director MARCUS BENTLEY marcusbentley@solusceramics.com

Finance Director RYAN BENNETT ryanbennett@solusceramics.com

Commercial Director STEPHEN BAKER stephenbaker@solusceramics.com

Sales Director DAVID OVERTON davidoverton@solusceramics.com

London sales BARRY TEASDALE barryteasdale@solusceramics.com

JO BURLEY joburley@solusceramics.com

JOHN ROSE johnrose@solusceramics.com MARK AYLIFFE

markayliffe@solusceramics.com MICHAEL IRVINE

michaelirvine@solusceramics.com PETE TOULE

petetoule@solusceramics.com

East of England and Yorkshire sales DARRELL COOK darrellcook@solusceramics.com

East Midlands and Oxfordshire sales ZOE SYROKA zoesyroka@solusceramics.com

Midlands sales MARK WRIGHT markwright@solusceramics.com

Wales and South West sales RICHARD BARON richardbaron@solusceramics.com

Baker Street Showroom Manager NICOLA HELLETT nicolahellett@solusceramics.com

Editor PAUL SHEPHERD paulshepherd@solusceramics.com

Designer RICARDO JARDIM ricardojardim@solusceramics.com



Head Office & Solus Tile Studio Unit 1, Cole River Park, 285 Warwick Road, Birmingham, B11 2QX 0121 753 0777 sales@solusceramics.com

Baker Street Showroom

9 Baker Street, London, W1U 3AH 020 7935 7355 thecreativecentre@solusceramics.com



()4





88

Carnival range.

CONTENTS

Boulevard, new range. Versatile concrete tiles Drury House. A workplace with a geometric theme Fruits, new range. Vibrant colours for walls Crowne Plaza Kings Cross. Luxury hotel in London Amazon, new range. Wood veneer effect hexagons Dukes 92. A bar with an urban garden style Dewdrop, new range. Plain and patterned diamonds Geberit. Modern office environment Expanse, new range. A bold, graphic range Carnival, new range. A bright and lively collection Asprey Park. Lavish London living! Argilla, new range. Evoking a classic aesthetic 9 Baker Street. What's new in the London showroom Interview with Darrell Cook. Get to know the Solus Ceramics team The changing face of Solus Ceramics. Movements and appointments Solus Ceramics CPDs. Free seminars for you to experience

Editor's letter

WITH THE 11TH ISSUE OF QUARTER we are seeing some big changes at Solus Ceramics. Our Board of Directors has grown with the appointment of David Overton as Sales Director and Stephen Baker as Commercial Director, and the showroom at 9 Baker Street has been freshly updated with new products and an exclusive furniture display by Missana. More information on both can be found near the end of this issue.

As usual we are covering some fantastic new products including the retro, wood veneer inspired Amazon range and the delightful vibrance of the

Paul Shipherd



Explore some intriguing projects from a diverse array of sectors in this issue



BOULEVARD A HIGHLY VERSATILE AND CONTEMPORARY CONCRETE EFFECT RANGE

NEW CONCRETE EFFECT RANGE



Concrete effect tiles with a realistic weathered finish

nspired by worn and weathered concrete slabs, Boulevard is a versatile range that conveys the sweeping, romantic atmosphere of a modern city environment, complete with the dynamic imperfections of urban life.


One of the most complete collections available, Boulevard features a wide variety of impressive sizes, from typical 300x600mm rectangles to dramatic 1200x1200mm large format pieces.

Made up of four core tones, great care has been taken to create a distinctive palette that works in harmony, which means that any of the colours from the range can be used together in complementary schemes. Embracing the trend for imperfection, the tiles typically feature many different evocative visual qualities such as speckles, scratches, scuffs and most noticeably, a chiselled edge. This dramatic chiselled effect, whilst totally convincing, is actually the product of high-resolution printing and is not a physical aspect of the tiles.

Boulevard includes three different finishes for users to explore, including a slip resistant Natural finish, a highly slip resistant Structured finish, and a luxuriously sleek and polished Lappatto finish.

With such a wide array of finishes, the range lends itself to both interior projects and exterior installations on floors and walls. A 20mm thickness is also available in the Carnaby shade, which is ideal for raised floor systems, or for using outdoors in a loose lay application.

One of the many showpieces of the range, Boulevard includes an amazing hounds tooth style mosaic décor, which is sure to impress the design community. \Rightarrow











BOULEVARD FINISHES, COLOURS, MOSAIC AND SIZES: Available in Natural R10 (A+B), Strutturato R11 (A+B+C) and Lappato finishes. PTV results available upon request.





Harley 2APV101

Carnaby 2APV102



Harley Mix Mosaic C 2APV101m103

For more information about the Boulevard range please visit our website.





Savile 2APV104



Bowery 2APV103






300x600mm 400x800mm 600x600mm 600x1200mm 800x800mm 1200x1200mm

9





Images courtesy of graphicks

DRURY HOUSE

PROJECT

A geometric themed workplace near Covent Garden

rury House, a large, prominent office building set in the Covent Garden area, recently received a fresh and modern transformation by the team at Hale Brown Architects.

A stunning introduction to the building, the reception area was reconfigured and decluttered to maximise the layout, with part of the existing concrete waffle slab exposed to provide a feature over the new seating area.

A main theme running throughout the new areas, a triangle motif, was inspired by the unusual geometry of the building and can be seen in graphic designs on the walls, shaped lighting fixtures and with the large format triangular tiles that provide the subtle pattern on the floors.

Solus Ceramics worked with the architects to supply bespoke cut triangle tiles from the Monolith range, which is a stunning and attractive porcelain collection inspired by the appearance of concrete.

To create the interesting reception floor pattern, standard 600x600mm tiles were transformed using a process called water jet cutting. A tried and tested method of crafting complex shapes, water jet cutting creates incredibly precise cuts. ►

DRURY HOUSE 5 Wardour Communications

Limited 4 3

2 Peters Fraser & Dunlop Pollinger Limited

Beamly

600X600MM TILES FROM THE MONOLITH RANGE WERE WATER JET CUT INTO TRIANGLES





A cost effective and environmentally conscious solution that minimises tile wastage and provides clean, crisp and smooth edges; water jet cutting can be applied to any of Solus Ceramics' vast portfolio of ranges to create uniquely shaped tiles.

The triangle-inspired floor design idea was also carried through to the elevators and to the refurbished WCs on the office floors, with accents of colour added in the most trafficked areas.

Finally, unused areas in the basement were converted into a well-appointed bike store with new showers and a football pitch for tenants, creating a real 'wow' factor in the development. 🔶

THE FLOOR DESIGN CONTINUES IN THE BATHROOMS, WHERE ACCENTS OF COLOUR WERE ADDED













GERENALS

A SURPRISING MIX OF TRADITIONAL STYLE AND VIBRANT COLOURS

600

0

NEW TRADITIONAL RANGE





Wall tiles inspired by the lush colours of fresh fruit

tropical mix of sweet and luscious glazed shades, Fruits is a vibrant and bright wall \setminus collection that is ideal for bringing a punch of fruity colour into any project.

Made up of nine main shades, the Fruits range covers a wide variety of tones from rustic coconut white, to strawberry red and a delectably juicy orange.

The colour quality of the plain tiles is particularly enigmatic, and whilst the tiles are vivid and bold, they by no means convey a solid, uniform hue. Each piece is unique, possessing a slightly hazy washed out appearance with some darker flecks that could be likened to watercolour paint.

The range is available in two useful sizes, 100x300mm and 200x200mm, which offers the user the flexibility to lay the tiles in a number of different ways.

Staggered joints, herringbone patterns or uniform grids are all possible, and different colours can be effortlessly mixed and matched to create unbelievable designs.

In addition to the core plain tiles, the range also includes a selection of 3D décor tiles that feature many different geometric patterns such as hexagons, diamonds, triangles and other complex architectural designs.

Each design has been artfully etched into the tile, creating a wonderfully tactile surface that looks incredibly eye-catching when applied to a feature wall. 🔶



FRUITS | TRADITIONAL

20

0





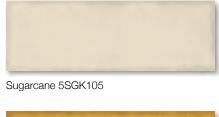




FRUITS FINISH, COLOURS, DECORS AND SIZES:

Available in **Gloss** finish.







Kiwi 5SGK108





Pomegranate 5SGK102



Diverse and distinctive, the Fruits range includes two sizes and is available in nine feature colours. In addition, a number of different décor designs can be chosen in any of these colours, providing users with over a hundred different tile designs.





100x300mm decor designs

Decors of any single colour are packed as random mixed patterns or single patterns in m² quantities. Please ask for details.

For more information about the Fruits ran

0





Cantaloupe 5SGK103


A rich and colourful range that captures the natural beauty of fruit



200x200mm











200x200mm decor designs



Blackberry 5SGK109



CROWNE PLAZA® HOTELS & RESORTS

444

KINGS CROSS PROJECT



CROWNE PLAZA KINGS CROSS

PROJECT

A luxurious hotel located in the heart of central London

ocated just a stone's throw away from St Pancras International train station, Crowne Plaza Kings Cross is a newly renovated addition to the popular upscale hotel chain in central London.

Solus Ceramics collaborated with the team at Nous Design to supply tiles to more than 400 bathroom refurbishments within the hotel, which were carried out through a series of phased building programmes by contractors Connor Construction and ISG.

Formerly branded as a Holiday Inn hotel, the property remained open throughout the redevelopment, which also saw all other areas of the hotel refreshed and redesigned.

Solus Ceramics supplied more than 3500m² of wall and floor tiles to the en suite bathrooms for each of the bedrooms in the hotel. An interesting project, the hotel hosts a variety of differently styled rooms with an array of alternate bathroom designs, including full baths, walk in showers and DDA suites.



THE RUSTED EFFECT TILES PROVIDE A SPARKLING, **ENIGMATIC QUALITY**




Delightfully distinctive, the en suite bathrooms at the Crowne Plaza feature a nuanced style inspired by travel and the idea of destination. The rusty, metallic tiles reference the history and spirit of Kings Cross especially the aesthetic of train carriages from a bygone era. The use of wall to wall double mirrors create a vast sense of space, reflecting the rich texture of the specially produced tiles, which are similar in tone to those from the Ingenious collection.

The rusty bronze tiles are characterised by an array of rustic speckles, dappled elements and light flecks, with each piece showcasing a random variety of tones and alternating areas of patina.

To complement the scheme, Solus Ceramics also supplied the floor tiles, which were selected from the Mineral range. These modern brown tiles feature a heavily textured, slate effect anti slip surface, ideally suited to bathrooms, wet rooms and pool sides. \Rightarrow







Discover the raw, rustic, metallic style of Ingenious

Inspired by the aesthetic of an industrial site, Ingenious takes the form of weathered steel plates. Metallic features and rusty stains provide a sense of warm, modern style.



Wilcote


Our view



Solus Ceramics supplied tiles t he Crowne Plaza renovation o es of phased refurbishments were carried out whilst the remained operational.

ling material to any aspe to pools and even externa





Hexagon tiles inspired by the tones and features of wood

metamorphosis of wood, Amazon possesses the recognisable qualities of the natural material but reimagined into the high quality form of porcelain.

Inspired particularly by veneer, which is a thin slice of wood that is typically applied to a particleboard or other types of wood, Amazon features a bold, striped wood effect that has a distinctly retro appeal.

Amazon is a hexagon tile range that features a single, relatively large size and one finish. The Natural R10 surface is suitable for both wall and floor applications.

1111111111


Available in three strongly hued variants, the tiles in the range all feature a similar dark core, but are distinguished by different wood effect colours, ranging from a very light cream to a dark brown.

Each core colour comes in a variety of 10 different wood designs, which are randomly assigned to each pack of tiles. This means that when laid, the tiles will all look slightly different, helping to avoid the possibility of a user seeing repeated designs throughout a scheme.

At home or in a commercial zone, users can recreate the luxurious style of 70's parquet wood whilst \blacktriangleright



Capturing the distinctive nature of wood veneer





receiving all of the fantastic benefits of strong and durable porcelain.

First seen at the Icon House of Culture during Clerkenwell Design Week, Amazon has already been lauded by the design community as a top new trend.

A totally versatile range, Amazon brings together some of the most influential current trends including wood effect, the hexagon format and retro design, creating a truly unique and interesting surface material. 🔶

> Perfect for both wall and floor applications





AMAZON FINISH, COLOURS, DESIGNS AND SIZE: Available in Natural R10. PTV results available upon request. All colours are available in 347x400x10mm.



Precatoria 2THC101



Each colour has 10 different tile designs which are packed randomly. Please ask for more details.




Pentandra 2THC102



For more information about the Amazon range please visit our website.



Cecropia 2THC103









Famous bar receives stunning urban garden makeover


anchester's most famous canal side bar, Dukes 92 reopened its doors revealing a stunning contemporary look following a £1m refurbishment by owner Elle R Leisure last year.

The former stable block was originally converted into a bar in 1991, and the renovation marked the 25th anniversary of the enduring city centre hotspot, which is located next to lock 92, from which it takes its name.

Award-winning interior designers, SpaceInvader, were briefed to create a design that was to be respectful of the area's industrial past by using existing features, and connect with the outside environment. The 6,000 sq ft project, which was completed in just three months, saw the bar and restaurant stripped back to reflect its industrial heritage. The designers featured bricks, wood and black metal work, which were a nod to the building's original use as a stable block for the horses that pulled the canal barges.

The focal point of the space was a 50ft long brushed brass bar with a spectacular full height diamond shaped bottle display above it.

Wooden floorboards were replaced with cream, concrete effect floor tiles from Solus Ceramics' popular Replicate range, which is a porcelain product,



38

inspired by the raw look of cement fused with richly oxidised metals.


The large format, monolithic 750x1500mm tiles, which showcase an incredibly unique worn and weathered patina, feature throughout the venue and perfectly complement the large spacious environment.


Finally, architectural trellises, hung with beautiful plants and impressive full sized trees, feature throughout the interior, bringing the outside in with a stunning urban garden grotto feel.

James Ramsbottom, Managing Director of Dukes 92 and Alberts Restaurants said: "To retain the character of the old building, yet bring it into the 21st century, was always going to be a challenge but I think we've pulled it off and I'm really pleased with the result. It's a glamorous space, yet with an understated elegance, and still very 'Dukes'. •

> THE LARGE FORMAT, CREAM TILES WERE USED THROUGHOUT THE VENUE







Our view



David Overton Solus Ceramics Sales Director davidoverton@solusceramics.com

A fantastic project that showcases the versatility of our cement inspired Replicate range. Typically designers opt for the more industrial themed grey shades, but at Dukes 92, the warmth of the cream tile really shines through, perfectly complementing the refined design scheme.

The large format 750x1500mm tiles possess a huge amount of character, with each piece showcasing a unique and interesting variety of tonal movement, markings and effects.

"

or more information about this projec please visit our website





Explore a contemporary range of glazed diamond shaped tiles

iamond tiles are becoming an increasingly popular format; so much so that one of Solus Ceramics' most popular images on Pinterest features a wall clad with this iconic shape!

With such demand for interesting and modern geometric wall tiles, it was an easy decision to launch Dewdrop, a brand new diamond themed range, in this issue of Quarter magazine.

The range consists of seven colours, extending from a bright white through to a deep black and users can also explore a selection of spring-influenced shades such as a fresh sage and a breezy sky blue.

A multipurpose format, diamond shaped tiles can be laid in numerous different ways, achieving totally different looks depending on the intention of the user. Zig zag and herringbone patterns are extremely popular, as well as a pattern that creates chic hexagon shapes - the choice is up to the designer!

In addition to the modern and contemporary plain tiles, Dewdrop also includes an array of sensational



décor tiles that can be selected in five of the core colours. These special pieces feature one of two different printed motifs; rugged stripes or a graphic geometric design.

The most interesting aspect of the Dewdrop range is the myriad of possibilities offered by the different colours and décor tiles, as users can select each colour independently or mix and match pieces to create their own funky schemes. \blacklozenge




Enjoy a slick gloss finish with the Dewdrop range





DEWDROP FINISH, COLOURS, DECORS AND SIZES: Available in Brillo finish.







Snowtop Decor A 5KSF001d501 Foggy Decor A 5KSF004d504





Jackal Decor B Metorite Decor B 5KSF003d503 5KSF002d502

Whippy Decor B 5KSF005d605

For more information about the Dewdrop range please visit our website.









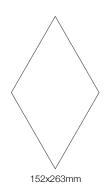
Bluemoon Decor B 5KSF007d607



Metortie 5KSF002



Jackal 5KSF003









New office showcases sophisticated, state-of-the-art style

wiss-based sanitary product distributor Geberit officially moved into a brand new, purpose-built office facility at the start of 2017, doubling the size of their UK headquarters.

Located on Tournament Fields, a landmark business park south west of Warwick town centre, the new development is home to more than 150 employees and saw the creation of 30 new jobs.

The state-of-the-art office covers 22,000 sq ft and also features a 400m² showroom showcasing some of the latest bathroom technologies and a new training academy, where retailers and installers can undertake free training modules covering the company's products. Designed by the award-winning team at Corstorphine + Wright, the HQ features tiles supplied by Solus Ceramics in the reception, showroom and toilet facilities.

Large format, 600x1200mm sized tiles from the impressive Tumulus 1 range take centre stage throughout the ground floor of the contemporary space, providing a solid grey canvas for the rest of the design elements to flourish.

Laid in a tasteful staggered style, the immense monolithic tiles help to create a sense of space and openness in the project, creating flowing, elongated avenues in the showroom, which are perfect for encouraging exploration.



LARGE FORMAT TILES MAKE THE RECEPTION FEEL OPEN AND SPACIOUS

In the bathrooms, Solus Ceramics supplied a variety of bespoke cut tiles from the Tumulus 1 and Forestry ranges. In order to meet the desired brief, the Sales Manager and fabrication team at Solus Ceramics created prototype design boards to show how bespoke cut tiles would look in the finished bathrooms.

To complement the modern scheme, metallic elements were added to the wall design, and a stylish copper grout was selected to enhance the appearance of the wood effect tiles.

Finally, Solus Ceramics also supplied the tiles that were fitted to the central staircase, which utilises an anti slip grip system. 🔶


> THE BATHROOMS FEATURE **BESPOKE CUT TILES, WHICH** WERE FABRICATED IN-HOUSE AT SOLUS CERAMICS

Prototype design board Lurida 3CME112










A range inspired by the natural form of wood

The Forestry range, which can be seen in the bathrooms of this modern office development, is inspired by crosscut wood. Each piece features dynamically textured and realistic concentric rings, reminiscent of the heart of authentic wood.



Our view



Farmington 3VSB810




ect porcelair s have a vast collection of vood effect tiles, in a huge variety of olours, textures and finishes.

can be confident that the tiles will be frost and water resistant, will offer durability and strength, and will remain looking the same for their ifetime

51





Expressive and charismatic patterned tiles for wall and floor projects

ntroducing the amazing Expanse range, a collection of porcelain tiles that feature trendy and chic graphic patterns in a mix of cool grey shades.

Inspired by traditional cement tiles, Expanse is made up of three plain colour options and a further 12 ornamental décors that are themed around geometric patterns.

Whilst the cubic designs and zig zags that are included in the range are becoming more common in the industry, Expanse does provide some unique ideas such as traditional gothic prints and a variety of exciting rhombus designs within the collection. When used on wall or floor space, the tiles in the Expanse range create unbelievable geometric patterns that are guaranteed to become the focal point in any space.

With a Natural R10 finish, Expanse is well suited to commercial environments, and would not look out of place in a funky bar or an innovative restaurant chain. However, intrepid homeowners with a taste for brave, trend setting style, could also use this range in a bathroom or kitchen project.


All of the tiles in the range come in a rectified 200x200mm size, which means that users can comfortably mix and match any of the styles to create their own unique patchwork design. \blacklozenge






A stylish cubic print, ideal for creating memorable wall and floor designs.


"Terling" is a distinctive décor tile that is adorned with a variety of different toned diamond shapes. Whilst independently the tile appears to feature a simple motif, when laid in formation, a dynamic and exciting three-dimensional cubic pattern is created.











EXPANSE FINISH, COLOURS, DECORS AND SIZE: Available in Natural R10. PTV results available upon request. All colours and decors are available in 200x200x9mm.





Ashdon 2LWB101

Rayne 2LWB102









Hockley 2LWB111

Ongar 2LWB112



For more information about the Expanse range please visit our website.



Witham 2LWB103



Orsett 2LWB108



Roydon 2LWB113



Terling 2LWB104



Pebmarsh 2LWB109



Thaxted 2LWB114



Dunmow 2LWB105



Bocking 2LWB110




Writtle 2LWB115



A VIVID AND LIVELY COLLECTION

NEW TRADITIONAL RANGE



An assorted variety of bright and colourful glazed wall tiles


brand new glazed wall range; Carnival is a fun and joyful collection of colourful tiles that encompasses a complete rainbow of more than 40 dynamic and exciting hues.

These flat, smooth and beautifully glazed tiles are available in three sizes including a typical 100x100mm format; the more unusual 140x140mm size; and finally a 70x140mm metro style.

Carnival covers an extensive swathe of colours, ranging from blue, green and orange shades to dark black tones. Some of the standout hues include lavish golden yellow, softly blushed salmon, deep cerulean and a popular turquoise.

A beautifully crafted range, Carnival communicates the notion of a luxurious artisan product, and possesses a delicate hand-made style aesthetic. The edges of each piece may be slightly imperfect, adding to the rustic character of the tiles.

The colouration of the range is incredibly vivid with each tile having slightly unique tonal qualities depending on how the glaze and pigment has reacted to the firing process. This means that the users will **>**



see slight variation from tile to tile, which should be regarded as an appealing feature of Carnival.

With a vast choice of colours, it is very easy to find complementary shades that work well in combination, and it could not be easier to use various different sizes and shades within the same scheme.

Carnival is an explosively vibrant range, saturated with a variety of exciting colours to explore and is a perfect way to achieve a multi-coloured interior. \Rightarrow

> A wide range of bright and vivid colours

Inspired by the bright and bold

A stunningly beautiful range, Carnival features a wealth of exciting and uncommon colours including subtle tangerine orange, luxurious green and a glorious sky blue. The gloss finish of the range is perfect for adding a sense of opulence to any space.

colours of carnival





CARNIVAL FINISH, COLOURS AND SIZES: Available in Shine finish.

Rout 5PRY502 Joust 5PRY546 Masked 5PRY545 Ticket Jolly 5PRY523 Frisbee 5PRY512 5PRY530 Regale 5PRY507 Funfair Ferris 5PRY533 5PRY506 Mardigras Revelry Nibbles 5PRY531 5PRY532 5PRY538 Stilts Bungee Helter 5PRY511 5PRY527 5PRY526 Maraud Goldfish Allure 5PRY544 5PRY525 5PRY515

Tincan 5PRY547	Karneval 5PRY540	Feast 5PRY539	Cirque 5PRY508	Loop 5PRY522
				and the
Voltige 5PRY529	Dodgem 5PRY528	Skee 5PRY534	Fete 5PRY535	Funhouse 5PRY524
		34		
Jamboree 5PRY505	Magical 5PRY541	Acrobat 5PRY504	Pennants 5PRY542	Waltzer 5PRY521
Aerial 5PRY536	Theme 5PRY537	Carny 5PRY503	Snowcone 5PRY510	lcepop 5PRY517
Juggle 5PRY501	Puppet 5PRY548	Kitsch 5PRY514	Dazzled 5PRY509	Dipper 5PRY543
Locale 5PRY513	Tagada 5PRY520	Carosel 5PRY519	Twirly 5PRY518	Skelter 5PRY516

70x140mm 100x100mm 140x140mm



ASPREY PARK





ASPREY PARK PROJECT

Luxury living accommodation with abundant character and elegance

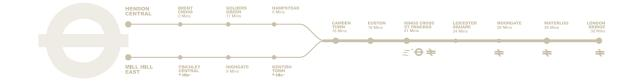
sprey Park is a private new housing development in North West London, situated equidistantly between Hendon and Mill Hill. This prestigious new address comprises 55 one, two and three bed apartments spread over five buildings.

Designed by signature architects City & Westminster Developments Ltd, Asprey Park has 41 unique variants of apartment and penthouse layouts, combined with outside area choices of balconies, garden or terraces.

Set beside the serenely tree-lined Ashley Lane, the development further boasts bespoke designed landscaped communal areas and private underground parking. This contemporary development has been given every consideration to yield the developers' trademark standard of build. After an extensive design and research phase, all apartments and penthouses look and feel luxurious, and all materials, fixtures and fittings come with assured durability.

Solus Ceramics were delighted to work alongside CAWD, a well-established company that specialise in developing both classic city architecture and creating exciting contemporary new developments.

The brief of the project was to supply wall and floor tiles to a number of family bathrooms, en suites and penthouse bathrooms across the entire **>**






BATHROOMS FEATURE HIGH QUALITY PORCELAIN TILES ON WALLS AND FLOORS

100

development, that provide a modern style and a luxury appeal.

Two complementary colours were selected in a dark and light grey shade from the mottled, concrete effect Transcend range, and were specified in the classic 300x600mm format.


The tiles, alongside the high quality Italian sanitaryware, stylish fixtures and luxurious interior touches, make for an elegant and timeless design, ideally suited to the target market of the development. \Rightarrow













Our view

G



Jo Burley Solus Ceramics Area Sales Manager joburley@solusceramics.com

The brief for this project was to supply tiles that provided a modern aesthetic and offered a variety of complementary grey shades.

Transcend, a popular and contemporary collection, which is characterised by a palette of subtle, neutral mottled tones, was the perfect solution.


Two complementary colours were selected and used throughout the whole development in a variety of different bathroom environments, creating a desirable, urban influenced finish that appeals to a broad demographic. 69

For more information about this project please visit our website "

ARGILLA A CLASSIC AND SIMPLE NEUTRAL RANGE

NEW CONCRETE EFFECT RANGE





Reimagining the look of natural stone with a modern concrete twist


xploring the form of natural stone and concrete, Argilla is a simple and classic range that provides users with a subtle material for creating chic, modern and impressive interiors.

Mixing the recognisable textures of limestone and clay with the more imposing aspects of concrete like fractures and speckles, Argilla achieves an aesthetic that gently combines these two diverse influences.

Centred on a palette of four colours, the range encompasses a subtle neutral spectrum of shades that includes various grey tones and a soft brown. The tiles are characterised by visual features such as scratches, speckles, veins and cloudy blotches that all contribute to create an evocative and rich aesthetic, that adds a familiar sense of style but with a modern twist.

Each tile features a relatively moderate amount of variation, meaning that when laid, no two pieces will look the same, providing unique, natural movement to every project.

Available in two sizes, 300x600mm and 600x600mm, Argilla offers a variety of options for users to create tiled floor and wall schemes.





A compact collection, the range offers a Natural R10 (A+B) finish, however this versatile, sandy surface texture provides technical qualities that are suitable for almost all commercial applications.

In addition, the tiles in this range are produced using 40% recycled material, which is perfect for users who are striving to meet accreditation for environmental awards.

Designed for both commercial and residential applications



ARGILLA FINISH, COLOURS AND SIZES: Available in Natural R10 (A+B) finish. PTV results available upon request.



300x600mm 600x600mm





Pietra 2CRF104

Carbone 2CRF103



THE NEW LOOK OF

23120

10.00

TTTT

BAKER STREET

SHOWROOM

-)

with MISSANA





A new look Solus Ceramics showroom, with furniture display from Missana

017 marks the third anniversary since Solus Ceramics opened their showroom at 9 Baker Street, their first dedicated showroom in the London area.

Serving both the architectural specification market and working direct with members of the public, the showroom is successfully positioned to meet the needs of a dynamic and progressive market that demands the highest quality and most innovative tiling products available.

The showroom is not only a place for clients to order material, but they can also examine full size tiles, browse through over 1,000 samples and discuss projects with a highly experienced and knowledgeable sales team.

With the success of the showroom, the team has grown quickly with Robyn Carroll and Salvatore Bruno joining the showroom manager Nicola Hellett, as sales consultants.

Robyn graduated from Writtle School of Design with a degree in Interior Design and Architecture in 2013 and joined Solus Ceramics from Crest Contracts, where she was Sales Executive for the East of England and London areas. As well as providing exemplary interior advice to clients, Robyn also takes care of the showroom's social media channels, where followers can check out innovative and exciting design ideas.

Salvatore graduated in International Law from the University of Catania and moved to London recently. You might be thinking how law might relate to tiles, but interestingly his family actually own a ceramics factory and showroom in Sicily, where they produce and sell Lava stone tiles!

Keeping up to date with tiling trends is key to the innovative concept of the showroom, so Solus Ceramics guarantee that almost every time you visit you are sure to find something new on display. And now, visitors can experience more than just tiles!

Valentino, **Pepe Albargues**

The Valentino bench is a versatile piece that









Recently Solus Ceramics has partnered with Missana, lauded producers of high-end, exclusive designer upholstered furniture, by providing exhibiting space at the Baker Street showroom.

Gracing the showroom, Missana has installed select pieces from the delightful 'The Novelties' collection, which is the first time these products have been showcased in the UK.

A growing and evolving collection, every piece of furniture in 'The Novelties' has been exclusively designed for Missana by different designers, both national international, emergent and well known.

Products on display include the Block Collection by Mut Design, Toadstool Collection by Masquespacio, Okapi armchair by PerezOchando, Trampolín bar stool by Cuatro Cuatros, Oslo chair, Oslo bar stool and also the Valentino bench all by Pepe Albargues. 🔶







The Toadstool collection allows an infinite number of combinations



A collection with an amazing design inspired by construction block toys





Okapi, designed by Perez Ochando





A transformative chair designed by Marc Venot

Quetzal surprises, attracts and traps. Designed by the renowned French designer Marc Venot, Quetzal features feather like pillows that can instantly be shifted to reveal an alternating colour. A perfect piece that transforms to suit the mood of any occasion.











The Trampolín chair is available in a wide choice of metal and fabric finishings



PHOTO CREDITS: Sam Roberts - http://www.samrobertsphotography.co.uk and Cualiti - http://cualiti.es

Meet

Darrell Cook,

IT IT

Area Sales Manager covering the East of England, East Midlands and Yorkshire

by Paul Shepherd

As one of Solus Ceramics most recent recruits, we thought it would be a great opportunity to speak to Darrell Cook about his impressions of the company and also discuss the ins and outs of his new role.

When did you join Solus Ceramics?

I joined Solus Ceramics in April 2017 after spending almost 12 years within the tiling industry in various different roles from sales and technical support, to retail area sales. Prior to coming to Solus Ceramics I worked for a wellknown Spanish ceramics manufacturer as a national specification manager.

What makes Solus Ceramics stand out from the crowd?

As well as having a fantastic reputation, Solus Ceramics employ some of the most well known and trusted experts in the specification industry. The company offers unrivalled service, and in particular can provide architects with fully customisable tile binders, samples, and PTV or LRV results direct to architects, often within 24 hours.


With key relationships with over 200 factories, Solus Ceramics has access to a vast portfolio of the best porcelain ranges, and can source material that fits the most complex of briefs. In addition, with the in-house tile cutting service, Solus Ceramics can fabricate and customise any tile range into almost any imaginable format.

Tell us a little about your job?

As an Area Sales Manager, I work with architects, interior designers and other professional specifiers to champion the use of porcelain and ceramic material in their projects. As well as getting products specified, I also offer full technical support from installation to finish, providing guidance on slip resistance, light reflective values and the benefits of porcelain. I have particular specialist knowledge of ventilated façades, thin porcelain and large format tiling.

What trends should we be looking out for? Calacatta marble effect porcelain, which typically features thick, bold and dynamic grey veining, is incredibly popular at the moment especially when used in large, mirrored formats. This is particularly well replicated by the Marbalite range, which also includes many other marble effects. Hexagon shapes and patterned tiles are of great interest to designers working on bar and restaurant projects, and the new Hybrid range masterfully merges both the hexagon format and a vast array of graphic patterns.

"



As an area sales manager, I work with architects, interior designers and other professional specifiers to champion the use of porcelain and ceramic material in their projects.



Darrell covers Cambridgeshire, Lincolnshire, Nottinghamshire, Derbyshire, Yorkshire and Humberside.



Big changes afoot at **Solus Ceramics**

olus Ceramics are delighted to announce a development in the structure of their Board of Directors. Due to the continuous growth and ambitious future goals of the company, it became apparent that Solus Ceramics required a Commercial Director.

Stephen Baker has moved into this role to focus on key corporate account management, supplier relationships and product sourcing as well as marketing, technical, managing the Baker Street showroom and overseeing the creation of the highly anticipated architectural showroom in Clerkenwell.

Following an exceptionally intensive recruitment process, David Overton, who has been the Business Development Manager in the north of England and Scotland for the last 9 years, has been appointed Sales Director at Solus Ceramics.

Prior to his tenure with Solus Ceramics, David was Managing Director at Architectural Ceramics for 3 years and Sales Director at Architectural Ceramics for 10 years. He brings to the new role a wealth of knowledge and experience that will be sure to help the sales team and the wider business meet growth aspirations and deliver the long-term vision and strategy.

David said, "My background is building teams and developing people, and I hope that I can make a real difference to the company in this role. I hope to inspire those around me to work hard, feel valued and I would also like to bring a sense of fun to the sales office."

Experience CPD seminars with Solus Ceramics

olus Ceramics are proud to offer a number of CPD seminars to professionals in the design industry. As part of their continuing commitment to customer support, CPD seminars are totally complimentary to any interested parties including past clients and new contacts.

These CPDs, which are all themed around the subject of tiles and tile installation, will help you to develop your knowledge and appreciation of diverse tile related subjects such as safety information, innovative tile products, British Standards and sustainable tile production.

CPDs can be arranged at a time to suit you and can be held at a your own workplace or a meeting point of your choice, as long as sufficient facilities are available. Alternatively, Solus Ceramics welcomes you to take part in CPDs at their Birmingham HQ or their Baker Street showroom. In addition to taking part in one of our many CPD seminars, which is presented by a member of our experienced and knowledgeable team, Solus Ceramics will also provide a free lunch.

Solus Ceramics are happy to accommodate both small, intimate gatherings and large scale group sessions.





AN OVERVIEW OF TILE SPECIFICATION

The main aims of this seminar are to:

Provide the specifier with ongoing technical and product information as part of continuous professional development

- Discuss subjects which will help the specifier utilise floor and wall tiles avoiding any potential issues
- Provide knowledge and technical support in all areas of supply right through to installation
- To ensure correct detailing for the laying and application of ceramic and porcelain tiles Duration: 45 to 60 minutes

The seminar includes information on the equalities act and British Standards, as well as Slip Resistance requirements, wet area tiling, movement joints. NCS colour scheme, calibration and corundum inserts

DON'T SLIP UP!

This bespoke seminar will provide you with:

- The latest guidance on anti slip floor tiles and the testing procedures
- A video demonstration of the ramp test (DIN 51130 and DIN 51097) and live demonstrations of the Wessex pendulum machine and surface roughness meter
- Up-to-date HSE anti slip guidelines for commercial floor tiling
- Specific project risk assessment, function before form
- Site conditions, user behaviour, possible contaminants, maintenance

Duration: 45 to 60 minutes

SEMINARS









Supplying your imagination

Perk up your project



Call 0121 753 0777 Email sales@solusceramics.com Visit www.solusceramics.com

Tired of seeing the same tile designs time and again?

Discover the Treasure range, a dynamic, colourful and memorable collection of patterned porcelain tiles sure to bring a shot of inspiration to any project.