
Blocking


4 COLOURS | 3 FINISHES | 6 SIZES



Blocking

A concrete effect range that takes inspiration from natural elements such as rock, clay and limestone. Each tile features a smattering of gravel like speckles, creating a pleasant aesthetic quality.







Milldam 2PAD101






Clinty 2PAD103



SIZES AND FINISHES



• Matt R10 (A+B) Satin \triangle Anti Slip R11 (A+B+C)

Blocking

APPEARANCE Concrete

MATERIAL Porcelain

USAGE Floors and Walls

SHADE VARIATION V3 - Moderate BATTISCOPA 70x750mm

SPECIAL PIECES

Available in all colours.

For more information contact our sales team.

70×600mm

ISO 10545 RESULTS

2. DIMENSIONS AND SURFACE QUALITY Conforms 10. MOISTURE EXPANSION No rating

3. WATER ABSORPTION 0.2% 12. FROST RESISTANCE Conforms

4. FLEXURAL STRENGTH Conforms

Conforms

14. STAIN RESISTANCE

13. CHEMICAL RESISTANCE

Class 5

Conforms

8. LINEAR THERMAL EXPANSION 7 MK-1

6. DEEP ABRASION RESISTANCE

SLIP RESISTANCE (DIN 51130) Matt R10 (A+B) Anti Slip R11 (A+B+C)

9. THERMAL SHOCK RESISTANCE Conforms

MANUFACTURER CERTIFICATIONS:

EPD: Available
Declare. ISO 14001
ISO 17889-1

For LEED, BREEAM and WELL information, please ask for details. On request tiles can be tested to BS EN 16165:2021. HSE surface roughness and NCS Colour values are also available upon request. All sizes shown are nominal. Due to the printing process and differing screen values actual tile colours may vary. E&OE. © Solus Ceramics Limited 2025. 007.

S O LUS

BIRMINGHAM Unit 1 Cole River Park Warwick Road B11 2QX LONDON 80 Clerkenwell Road EC1M 5RJ

MANCHESTER 14 Kennedy Street M2 4BY

solusceramics.com
+44 (0)121 753 0777
sales@solusceramics.com