Civilise




Civilise is an exclusively marble effect range, made from porcelain, with sizes ranging from 300x600mm to a massive 900x2700mm slab.
Two honed and a polished finish complete this elegant commercial range.



Civilise



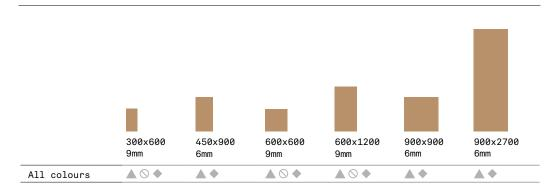




Uplifted 3PMN104




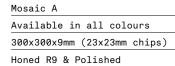
SIZES AND FINISHES




▲ Honed R9 ○ Honed R10 (A+B) ◆ Polished

MOSAICS







Mosaic B

Available in all colours

300x300x9mm (50x150mm chips)

Honed R9 & Polished

Civilise

APPEARANCE

Marble

MATERIAL

Porcelain

USAGE

Floors and Walls

SPECIAL PIECES

Available in all colours.

For more information contact our sales team.

BATTISCOPA

70x600mm



GRADINO

300x600mm



GRADONE (ASSEMBLATO)

1200x330mm



ANGOLARE (ASSEMBLATO)

1200x330mm



ISO 10545 RESULTS

2. DIMENSIONS AND SURFACE QUALITY

Conforms

10. MOISTURE EXPANSION

No rating

3. WATER ABSORPTION

< 0.1%

12. FROST RESISTANCE

Conforms

4. FLEXURAL STRENGTH

 $> 45 \text{ N/mm}^2$

13. CHEMICAL RESISTANCE

Conforms

6. DEEP ABRASION RESISTANCE

< 150 mm³

14. STAIN RESISTANCE

Conforms

8. LINEAR THERMAL EXPANSION

6x10⁻⁶ °C

SLIP RESISTANCE (DIN 51130-51097)

Honed R10 (A+B) Honed R9

9. THERMAL SHOCK RESISTANCE

No rating

MANUFACTURER CERTIFICATIONS:



EPD: Available

ISO 14001

For LEED, BREEAM and WELL information, please ask for details. On request tiles can be tested to BS EN 16165:2021. HSE surface roughness and NCS Colour values are also available upon request.

All sizes shown are nominal. Due to the printing process and differing screen values actual tile colours may vary. E&OE. © Solus Ceramics Limited 2024. 008.

> 20%

Pre-consumer

EC1M 5RJ