

## Conforma



Conforma &

Cement-inspired porcelain in four refined shades, built for contemporary spaces. A versatile palette with sizes and finishes to suit both floors and walls.




Conforma



ABOVE Floor: 2CFN104


RIGHT Floor: 2CFN104






ABOVE Floor: 2CFN104







CFN-White 2CFN102



CFN-Grey 2CFN103



CFN-Beige 2CFN101



CFN-Dark 2CFN104

## **Conforma**

**APPEARANCE** 

Cement

MATERIAL

Porcelain

USAGE

Floors and Walls

SHADE VARIATION

V3 - Moderate

## SIZES AND FINISHES



♥ Natural R10 △ Anti Slip R11

## ISO 10545 RESULTS

2. DIMENSIONS AND SURFACE QUALITY

Conforms

3. WATER ABSORPTION

≤ 0.1%

4. FLEXURAL STRENGTH

40 N/mm<sup>2</sup>

6. DEEP ABRASION RESISTANCE

< 150 mm<sup>3</sup>

8. LINEAR THERMAL EXPANSION

6 x 10<sup>-6</sup> °C

9. THERMAL SHOCK RESISTANCE

No rating

10. MOISTURE EXPANSION

No rating

12. FROST RESISTANCE

Conforms

13. CHEMICAL RESISTANCE

Conforms

14. STAIN RESISTANCE

Class 5

SLIP RESISTANCE (DIN 51130-51097)

Natural R10 Anti Slip R11

MANUFACTURER CERTIFICATIONS:



EPD: Available ISO 14001

For LEED, BREEAM and WELL information, please ask for details. On request tiles can be tested to BS EN 16165:2021. HSE surface roughness and NCS Colour values are also available upon request.

All sizes shown are nominal. Due to the printing process and differing screen values actual tile colours may vary. E&OE. © Solus Ceramics Limited 2025, 001.

