Eonstone



Eonstone

Eonstone comes in a wide range of sizes and offers the designer the timeless beauty of limestone. Three finishes and four colours extend the possibilities of this porcelain collection.




Eonstone &



ABOVE Wall: 3EON107

RIGHT Floor: 3EON101 Wall: 3EON101 3EON101D103





ABOVE Floor: 3EON105 Wall: 3EON105



EON-White Design A 3EON101



EON-Dove Design A 3EON103



EON-Beige Design A 3EON102



EON-Ash Design A 3EON104



EON-White Design B 3EON105



EON-Dove Design B 3EON107



EON-Beige Design B 3EON106



EON-Ash Design B 3EON108

MOSAICS



EON-White Mosaic A

3EON101M101

300x300x9mm (50x50 Chips)

Matt R10 (A+B)



EON-White Mosaic B

3EON101M102

300x300x9mm (50x50 chips)

Matt R10 (A+B)



EON-Beige Mosaic A

3EON102M101

300x300x9mm (50x50 chips)

Matt R10 (A+B)



EON-Beige Mosaic B

3EON102M102

300x300x9mm (50x50 chips)

Matt R10 (A+B)



EON-Dove Mosaic A

3EON103M101

300x300x9mm (50x50 chips)

Matt R10 (A+B)



EON-Dove Mosaic B

3EON103M102

300x300x9mm (50x50 chips)

Matt R10 (A+B)



EON-Ash Mosaic A

3EON104M101

300x300x9mm (50x50 chips)

Matt R10 (A+B)



EON-Ash Mosaic B

3EON104M102

300x300x9mm (50x50 chips)

Matt R10 (A+B)

MOSAICS



EON-White Mosaic C

3EON101M103

300x300x6mm (28x98 chips) 300x300x9mm (28x98 chips)

Natural 6mm thick Matt R10 (A+B) 9mm thick



EON-White Mosaic D

3EON101M104

300x300x9mm (28x98 chips)

Matt R10 (A+B)



EON-Beige Mosaic C

3EON102M103

300x300x6mm (28x98 chips) 300x300x9mm (28x98 chips)

Natural 6mm thick Matt R10 (A+B) 9mm thick



EON-Beige Mosaic D

3EON102M104

300x300x9mm (28x98 chips)

Matt R10 (A+B)




EON-Dove Mosaic C

3EON103M103

300x300x6mm (28x98 chips) 300x300x9mm (28x98 chips)

Natural 6mm thick Matt R10 (A+B) 9mm thick



EON-Dove Mosaic D

3EON103M104

300x300x9mm (28x98 chips)

Matt R10 (A+B)




EON-Ash Mosaic C

3E0N104M103

300x300x6mm (28x98 chips) 300x300x9mm (28x98 chips)

300x300x9mm (28x98 cnips)

Natural 6mm thick Matt R10 (A+B) 9mm thick



EON-Ash Mosaic D

3EON104M104

300x300x9mm (28x98 chips)

Matt R10 (A+B)

DECOR A



EON-White Decor A
3EON101D101
200x1200x6mm
Matt R10 (A+B)



EON-Beige Decor A
3EON102D101
200x1200x6mm
Matt R10 (A+B)



EON-Dove Decor A
3EON103D101
200x1200x6mm
Matt R10 (A+B)



EON-Ash Decor A
3EON104D101
200x1200x6mm
Matt R10 (A+B)

DECOR C



EON-White Decor C
3EON101D103
600x1200x9mm
Textured



EON-Beige Decor C

3EON102D103

600x1200x9mm

Textured



EON-Dove Decor C
3EON103D103
600x1200x9mm
Textured



EON-Ash Decor C 3EON104D103 600x1200x9mm Textured

DECOR B



EON-White Decor B
3EON101D102
200x1200x9mm
400x1200x9mm
Matt R10 (A+B)



EON-Beige Decor B
3EON102D102
200x1200x9mm
400x1200x9mm
Matt R10 (A+B)



EON-Dove Decor B

3EON103D102

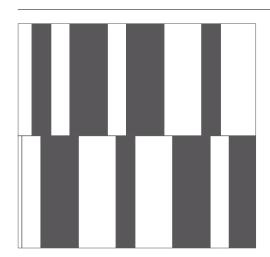
200x1200x9mm
400x1200x9mm

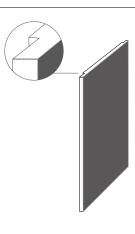
Matt R10 (A+B)



EON-Ash Decor B
3EON104D102
200x1200x9mm
400x1200x9mm
Matt R10 (A+B)

HALF-LAP JOINT





A half-lap joint along the long edge of the tile allows you to create 3D effects.

PACKAGING INFORMATION

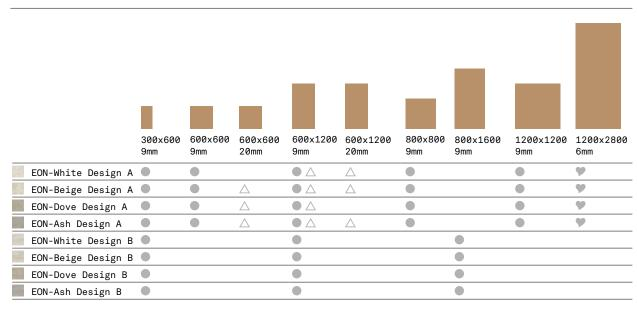
The boxes are composed as follows:

- -1 piece 200x1200mm
- -1 piece 200x1200mm half-lap joint
- -1 piece 400x1200mm
- -1 piece 400x1200mm half-lap joint

When assembled, the combined size of the tiles is 1200x1200mm



SIZES AND FINISHES



ightharpoonup Natural ightharpoonup Matt R10 (A+B) ightharpoonup Anti Slip R11 (A+B+C)

Eonstone

APPEARANCE

Limestone

MATERIAL

Porcelain

USAGE

Floors and Walls

SHADE VARIATION

V2 - Light

SPECIAL PIECES

More special pieces available. For more information contact our sales team.

BATTISCOPA

70x600mm



GRADONE CON TORO

330x1200x40mm



ELEMENTO "L" INCOLLATO

45x165x600mm



ISO 10545 RESULTS

2. DIMENSIONS AND SURFACE QUALITY

Conforms

10. MOISTURE EXPANSION

No rating

3. WATER ABSORPTION

≤ 0.1%

12. FROST RESISTANCE

Conforms

4. FLEXURAL STRENGTH

45 N/mm²

13. CHEMICAL RESISTANCE

Conforms

6. DEEP ABRASION RESISTANCE

< 150 mm³

14. STAIN RESISTANCE

Conforms

8. LINEAR THERMAL EXPANSION

6.8 MK-1

SLIP RESISTANCE (DIN 51130-51097)

Matt R10 (A+B) Anti Slip R11 (A+B+C)

9. THERMAL SHOCK RESISTANCE

Conforms

MANUFACTURER CERTIFICATIONS:





EPD: Available ISO 14001

For LEED, BREEAM and WELL information, please ask for details. On request tiles can be tested to BS EN 16165:2021. HSE surface roughness and NCS Colour values are also available upon request.

All sizes shown are nominal. Due to the printing process and differing screen values actual tile colours may vary. E&OE. © Solus Ceramics Limited 2024. 001a.

EC1M 5RJ