
10 COLOURS | 1 FINISH | 1 SIZE | 1 DECOR



The Ridgeway collection offers a versatile selection of ceramic tiles in a matt finish. The tiles come in a standard size of 50x400mm and are available in 10 colours, ranging from classic neutrals like White, Sand, and Grey to bolder options like Gooseberry, Golden, and Terra. The collection also includes matching decor tiles with a subtle bevelled design.





s o LUS



5RGE109

RGE-Grey 5RGE106


5RGE102

5RGE110

RGE-Taupe 5RGE108



RGE-Blue 5RGE101 RGE-Gooseberry 5RGE103 RGE-Green 5RGE105 RGE-Graphite 5RGE104



DECORS



RGE-White Decor 5RGE109D101 50x400x8mm Matt Bevelled RGE-Sand Decor 5RGE107D101 50x400x8mm Matt Bevelled S O LUS



RGE-Grey Decor 5RGE106D101 50x400x8mm Matt Bevelled RGE-Golden Decor 5RGE102D101 50x400x8mm Matt Bevelled



RGE-Terra Decor 5RGE110D101 50x400x8mm Matt Bevelled



DECORS



RGE-Taupe Decor 5RGE108D101 50x400x8mm Matt Bevelled RGE-Blue Decor 5RGE101D101 50x400x8mm Matt Bevelled



RGE-Gooseberry Decor 5RGE103D101 50x400x8mm Matt Bevelled




S O LUS


RGE-Green Decor5RGE105D10150x400x8mmMatt Bevelled



RGE-Graphite Decor 5RGE104D101 50x400x8mm Matt Bevelled



SIZES AND FINISHES



Matt

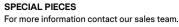
S O LUS

APPEARANCE Mono Colour

MATERIAL Ceramic

USAGE Walls only

SHADE VARIATION V1 - Uniform



JOLLY 12x200mm

ISO 10545 RESULTS

2. DIMENSIONS AND SURFACE QUALITY Conforms

10. MOISTURE EXPANSION No rating

3. WATER ABSORPTION > 10%

12. FROST RESISTANCE No rating

4. FLEXURAL STRENGTH No rating

13. CHEMICAL RESISTANCE Conforms

6. DEEP ABRASION RESISTANCE No rating

14. STAIN RESISTANCE Conforms

8. LINEAR THERMAL EXPANSION No rating

9. THERMAL SHOCK RESISTANCE Conforms

MANUFACTURER CERTIFICATIONS:

EPD: Available

For LEED, BREEAM and WELL information, please ask for details. NCS Colour values are available upon request. All sizes shown are nominal. Due to the printing process and differing screen values actual tile colours may vary. E&OE. © Solus Ceramics Limited 2024. 001.

BIRMINGHAM Unit 1 Cole River Park Warwick Road B11 2QX

LONDON 80 Clerkenwell Road EC1M 5RJ

MANCHESTER 14 Kennedy Street M2 4BY

solusceramics.com +44 (0)121 753 0777 sales@solusceramics.com