
Rockmount



Rockmount Sus

Replicating the look of 'real life' architectural concrete, Rockmount stands out from the crowd by featuring cloudy shades marked with light micro cracks and evidence of pitting.



Rockmount




ABOVE Floor: 2YSC104

RIGHT Floor: 2YSC102 Wall: 2YSC102





ABOVE Floor: 2YSC104



Cragmill 2YSC101



Carnsew 2YSC104




Millon 2YSC102



Bearah 2YSC103

SIZES AND FINISHES



DECORS



Harlestone
2YSC104D205
750x1500x9mm
Satin

Rockmount

APPEARANCE

Concrete

MATERIAL

Porcelain

USAGE

Floors and Walls

SHADE VARIATION

V3 - Moderate

SPECIAL PIECES.

For more information contact our sales team.

BATTISCOPA

70x600mm 70x750mm

ISO 10545 RESULTS

2. DIMENSIONS AND SURFACE QUALITY

Conforms

10. MOISTURE EXPANSION

No rating

3. WATER ABSORPTION

0.2%

12. FROST RESISTANCE

Conforms

4. FLEXURAL STRENGTH

Conforms

13. CHEMICAL RESISTANCE

Conforms

6. DEEP ABRASION RESISTANCE

Conforms

14. STAIN RESISTANCE

Class 5

8. LINEAR THERMAL EXPANSION

7 MK⁻¹

SLIP RESISTANCE (DIN 51130-51097)

Matt R10 Anti Slip R11

9. THERMAL SHOCK RESISTANCE

Conforms

MANUFACTURER CERTIFICATIONS:

EPD: Available

Declare ISO 14001

ISO 17889-1

For LEED, BREEAM and WELL information, please ask for details. On request tiles can be tested to BS EN 16165:2021. HSE surface roughness and NCS Colour values are also available upon request.

All sizes shown are nominal. Due to the printing process and differing screen values actual tile colours may vary. E&OE. © Solus Ceramics Limited 2024, 011.

