

6 COLOURS | 4 FINISHES | 13 SIZES



Stunning neutral shades adorn the limestone-effect Stylistic range, perfect for creating a relaxed and calming ambiance, both internally and externally.







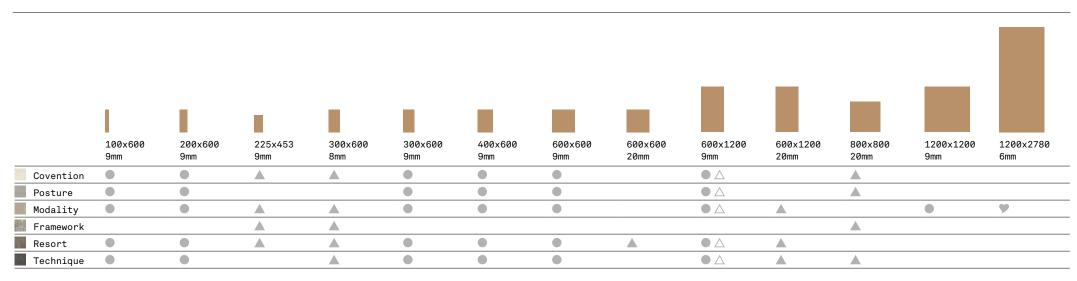
Covention 2HCK102

Posture 2HCK103 Modality 2HCK104



Framework 2HCK107 Resort 2HCK105 Technique 2HCK106

SIZES AND FINISHES



♥ Matt ● Matt R10 (A+B) △ Anti Slip R11 (A+B+C) ▲ Textured R11 (A+B+C)

NOTES

APPEARANCE Limestone

MATERIAL Porcelain

USAGE Floors and Walls

SHADE VARIATION V1 - Uniform – 3 - Moderate

Shade variation differs per colour please ask for details.

SPECIAL PIECES

Available in all colours.

For more information contact our sales team.

BATTISCOPA 72x300mm

72x600mm

SCALINO 330x600mm 330x1200mm

ANGOLARE 330x330mm



ELEMENTO L 150x300mm



#### ISO 10545 RESULTS

2. DIMENSIONS AND SURFACE QUALITY Conforms

**10. MOISTURE EXPANSION** < 0.1 (mm/m)

13. CHEMICAL RESISTANCE

3. WATER ABSORPTION < 0.1%

12. FROST RESISTANCE Conforms

Conforms

Conforms

14. STAIN RESISTANCE

**4. FLEXURAL STRENGTH** Conforms

6. DEEP ABRASION RESISTANCE < 145 mm<sup>3</sup>

8. LINEAR THERMAL EXPANSION 7x10<sup>-6</sup> °C

SLIP RESISTANCE (DIN 51130-51097) Matt R10 (A+B) Anti Slip R11 (A+B+C) Textured R11 (A+B+C)

9. THERMAL SHOCK RESISTANCE Conforms

#### MANUFACTURER CERTIFICATIONS:



EPD: Available ISO 14001 ISO 17889-1

For LEED, BREEAM and WELL information, please ask for details. On request tiles can be tested to BS EN 16165:2021. HSE surface roughness and NCS Colour values are also available upon request. All sizes shown are nominal. Due to the printing process and differing screen values actual tile colours may vary. E&OE. © Solus Ceramics Limited 2024. 010.





BIRMINGHAM Unit 1 Cole River Park Warwick Road B11 2QX

LONDON 80 Clerkenwell Road EC1M 5RJ

MANCHESTER 14 Kennedy Street M2 4BY

solusceramics.com +44 (0)121 753 0777 sales@solusceramics.com