


8 COLOURS | 3 FINISHES | 4 SIZES | 1 MOSAIC




Transfix is a revolutionary range that has been developed to meet the needs of modern interior and exterior architecture. The full bodied porcelain tiles are available in a number of large format sizes, intriguing colours and three finishes.



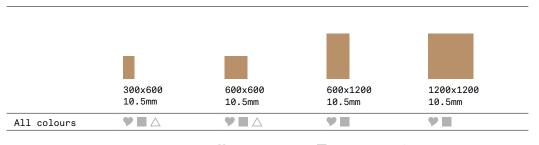


S O LUS






SIZES AND FINISHES



♥ Natural R10 ■ Polished \triangle Textured R11 (A+B+C)

MOSAICS



Mosaic A

300x300mm

Natural finish and Natural/Polished finish.

Available in all colours

APPEARANCE Concrete

MATERIAL Porcelain

USAGE Floors and Walls

SHADE VARIATION V2 - Light SPECIAL PIECES Available in all colours. For more information contact our sales team.

BATTISCOPA 95x600mm



GRADONE STEP 1200x325mm



ISO 10545 RESULTS

2. DIMENSIONS AND SURFACE QUALITY Conforms

3. WATER ABSORPTION 0.5% 10. MOISTURE EXPANSION No rating

12. FROST RESISTANCE Conforms

13. CHEMICAL RESISTANCE

Conforms

Conforms

14. STAIN RESISTANCE

4. FLEXURAL STRENGTH 50 N/mm²

6. DEEP ABRASION RESISTANCE 140mm³

8. LINEAR THERMAL EXPANSION

≤ 7x10⁻⁶ °C

SLIP RESISTANCE (DIN 51130-51097) Natural R10 Textured R11 (A+B+C)

9. THERMAL SHOCK RESISTANCE Conforms

MANUFACTURER CERTIFICATIONS:



EPD: Available ISO 14001

For LEED, BREEAM and WELL information, please ask for details. On request tiles can be tested to BS EN 16165:2021. HSE surface roughness and NCS Colour values are also available upon request. All sizes shown are nominal. Due to the printing process and differing screen values actual tile colours may vary. E&OE. © Solus Ceramics Limited 2023. 005b.



BIRMINGHAM Unit 1 Cole River Park Warwick Road B11 2QX LONDON 80 Clerkenwell Road EC1M 5RJ

MANCHESTER 14 Kennedy Street M2 4BY

solusceramics.com
+44 (0)121 753 0777
sales@solusceramics.com