6 COLOURS | 1 FINISH | 5 SIZES



Unison is a classic range of modular porcelain tiles available in five sizes and six colours, allowing unlimited compositions.





ABOVE Floor: 2SAK101 2SAK104

RIGHT Floor: 2SAK101 2SAK102 2SAK103






ABOVE Floor: 2SAK101 Wall: 2SAK105 S O LUS




LAYOUT EXAMPLES


Tiles are designed to be modular with a 1.5mm joint



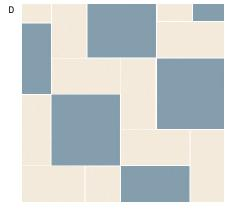
62x62mm Chorus 12% 125x250mm Accord 44%, Together 44%




125x125mm Chorus 12% 125x250mm Collaborate 44% 250x250mm Together 44%




62x125 mm Accord 25%, Chorus 12.5%, Together 12.5% 125x125 \text{mm} Chorus 50%



125x250mm Accord 50% 250x250mm Unanimity 50%



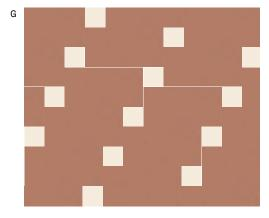
62x125mm Chorus 50%, Unanimity 50%




62x62mm Chorus 20% 125x125mm Accord 80%

LAYOUT EXAMPLES

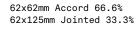
Tiles are designed to be modular with a 1.5mm joint




62x62mm Accord 20% 125x250mm Jointted 80%




62x125mm Accord 50%, Jointed 25%, Together 25%






62x125mm Chorus 25%, Jointed 12.5% 62x125mm Collaborate 12.5% 125x125mm Accord 50%



62x62mm Accord 16.5%, Chorus 16.5% 125x125mm Collaborate 67%



62x62mm Collaborate 25% 62x125mm Jointed 50%, Accord 25%



LAYOUT EXAMPLES

Tiles are designed to be modular with a 1.5mm joint



62x62mm Accord 60%, Chorus 36%, Jointed 4%



SIZES AND FINISHES

	■ 62×62 8.5mm	■ 62×125 8.5mm	125×125 8.5mm	125x250 8.5mm	250x250 8.5mm
All colours	•				

Matt

NOTES

Tiles are designed to be modular with a 1.5mm joint



APPEARANCE Mono Colour

MATERIAL Porcelain

USAGE Floors and Walls

ISO 10545 RESULTS

2. DIMENSIONS AND SURFACE QUALITY Conforms 10. MOISTURE EXPANSION No rating

3. WATER ABSORPTION > 0.5%

12. FROST RESISTANCE No rating

13. CHEMICAL RESISTANCE

4. FLEXURAL STRENGTH 35 N/mm²

< 175 mm³

14. STAIN RESISTANCE Conforms

Conforms

8. LINEAR THERMAL EXPANSION No rating

6. DEEP ABRASION RESISTANCE

SLIP RESISTANCE (DIN 51130) Matt R10

9. THERMAL SHOCK RESISTANCE No rating

MANUFACTURER CERTIFICATIONS:

EPD: Available

For LEED, BREEAM and WELL information, please ask for details. On request tiles can be tested to BS EN 16165:2021. HSE surface roughness and NCS Colour values are also available upon request. All sizes shown are nominal. Due to the printing process and differing screen values actual tile colours may vary. E&OE. © Solus Ceramics Limited 2023. 002a.

BIRMINGHAM Unit 1 Cole River Park Warwick Road B11 2QX LONDON 80 Clerkenwell Road EC1M 5RJ

MANCHESTER 14 Kennedy Street M2 4BY

solusceramics.com +44 (0)121 753 0777 sales@solusceramics.com